Excel Basics Tips & Tricks

MY MOST USED (NON FORMULA) TRICKS

Autofill- Double click the + symbol on the bottom right of a cell

Paste Values- Cop data > Paste Special > Paste Values

Transpose Data- Copy data > Past Special > Transpose

Highlight All- CTRL+A

Spellcheck- F7

Format Painter- Double click on Format Painter to use as many times as you like. Press ESC when done

Hide Sheets- Right click to hide a sheet you don't want others to see

Freeze Header Row- Go to View > Freeze Paines

Hoonuit (CCCC online PD) Excel Topics

- Excel 2016
- 3D Mapping Tool
- Pre-Assessment
- Pivot Tables
- Statistical Analysis
- Charting
- Evaluating Data
- Protecting your Spreadsheets
- Frequently Used Formulas and Functions

Sorting made easy!



ŧ Normal Bad Calculation €.0 .00 .00 →.0 Formatting - Table Styles Conditional Formatting Easily spot trends and patterns in your data using bars, colors, and icons to visually highlight important values. Q L gr Acad De õ nt of q 7 8 3 ? Tell me more

Format like a pro!



Stormy Mascitelli x7253 smascitelli@cccc.edu

Daisha Gaines x7213 dgaines@cccc.edu



Please call for additional help Or GOOGLE ©

VLOOKUPS Excel Intermediate Tips & Tricks

MY MOST USED (NON FORMULA) TRICKS

ESOM

Autofill- Double click the + symbol on the bottom right of a cell

Transpose Data- Copy data > Past Special > Transpose

Format Painter- Double click on Format Painter to use as many times as you like. Press ESC when done

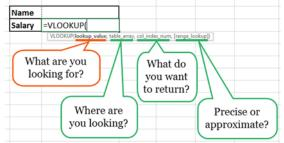
Hide Sheets- Right click to hide a sheet you don't want others to see

Freeze Header Row- Go to View > Freeze Paines

Formulas you'll love!

Vlookup- Need data from another sheet? Match it with a unique identifier (student ID)

=vlookup(lookup value, table array, col index number, range lookup)



Absolute Reference- Using excel to do simple math? Just type type = and then the forumal *Example*: =(A2*B2)/D5

Need to use the forumal multiple times but always keep D5? Hit F4 to make D5 an absolute reference

Hoonuit (CCCC online PD) Excel Topics

- Excel 2016
- 3D Mapping Tool
- Pre-Assessment
- Pivot Tables
 - Statistical Analysis
- Charting
- Evaluating Data
- Protecting your Spreadsheets

IF- =if(logical test, value if true, value if false) Example: if(C2 < D3, 'TRUE', 'FALSE')- checks to see if the value of C3 is less than the value of D3. IF true, the value is 'True' otherwise it returns 'False'

Nested Forumals- You can nest formulas together to make them more powerful

Example: =*if*(*and*(*A*2>1.99,*A*2<3.0, "*between* 2 *and* 3", "*check*")

Concatenate- =concatenate(String A, String B, ...) OR simply use & =(A2&A3&A4) *Hint: If you want to include a space use quotation with a space in between* (=A2&" "&A3)

> Stormy Mascitelli x7253 smascitelli@cccc.edu



Daisha Gaines x7213 dgaines@cccc.edu

Please call for additional help Or GOOGLE ©

 \blacktriangleright

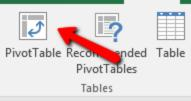


Excel Dashboards in 10 Steps

Step 1- Check your data (any blanks that need to be corrected?)

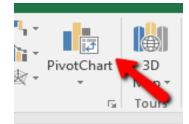
Step 2- Change Codes to words (F and T—more easily understood as "First-year" and "Transfer")





Step 7- Align your


Step 4- Insert and name Pivot Chart



Step 8- Insert Slicers

(one at a time or all at once)

Step 5- Copy pivot chart to dashboard sheet





Step 6- Repeat 3-5 for all charts you want on your dashboard

charts using format tab ÷ Selection Align Group Rotate Pane Arrange 📮 Align Left 呂 Align Center ₽ Align Right 0 Align <u>T</u>op л Alian Middle

				A		
Win/ Loss	Slicer	Tit	Hyperlink	Text Box	ا 8	
	Filters		Links			
	Slicer	r			ł	
	Use a	slicer to fil	ter data visu	ally.		
N	- Slicer filter	Slicers make it faster and easier to filter Tables, PivotTables, PivotCharts, and cube functions.				
		1				

Step 10- Format your dashboard sheet!

Step 9- Connect charts and slicers						
	Z ↓ Sort Z to A					
tu Types	😽 Cle <u>a</u> r Filter from					
CCPP	= ┊Ξ <u>M</u> ulti-Select "Rad					
(blank)	🕞 Report Connectio	ons				
Report Connections (Race/Ethnicity)						
	Name	Sheet				
	Average Credits	Sheet3				
	Avg GPA	Sheet3				
V 🗘	County by Gender	Sheet3				
	CUM GPA by Gender	Sheet3				
	[ОК				